# SAFETY AND SCHOOL ENVIRONMENT

# **Safe and Orderly School Features**

Your School	does	does not
• allows after-school programs	X	
• requires student uniforms		X
• encourages community programs in school building	X	
• conducts home visits	X	
• has a closed campus		
• requires parental conferences		X

# **Safety and Discipline**

Safe schools are a top priority for parents, teachers, and communities. Your school's safety and discipline record for the 2001-2002 school year is:

	Number of	Action Taken				
Type of Incident	Incidents Reported	In School Suspension	Out of School Suspension	Expulsion	Referred to Law Enforce.	Other
Substance Abuse - Drugs	2		2			
Substance Abuse - Alcohol						
Substance Abuse - Tobacco						
Assaults/Fights	1		1			
Habitually Disruptive Students						
Dangerous Weapons						
Other Violations of Code of Conduct	28	23	5			

<b>Student Attendance and Time Spent i</b>	Dropout Rate	
2001-2002	Your School	50 —
Length of School Year	144 days	40
Enrollment	147	30
Average Daily Attendance	141	- 20
Student Dropouts	0.0%	
Students Per Total Staff	8.3	0.0 0.0
Annual Number of Teacher Days Scheduled without Student Contact	7	1999-2000 2000-200

# **Student Information Over Time**

	1999-2000	2000-2001	2001-2002
Student Average Daily Attendance	96.0%	96.0%	96.0%
Student Dropouts	0.0%	0.0%	
Safety and Discipline Total Incidents Repo	orted	40	31
Student Enrollment Stability			94.6%
Students Eligible for Free Lunch			69

#### **OVERALL ACADEMIC** PERFORMANCE RATINGS

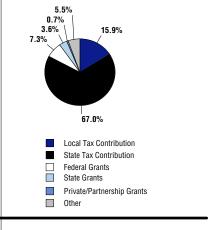
- Excellent
- Hiah
- Average
- Low
- Unsatisfactory

# SCHOOL IMPROVEMENT RATINGS

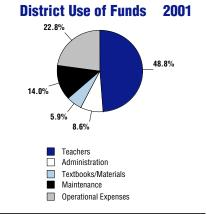
- Significant Improvement
- Improvement Stable
- Decline
- Significant Decline

# TAXPAYERS' REPORT

Sources of School District Revenue	2001
Local Tax Contribution	\$674,447
State Tax Contribution	2,846,051
Federal Grants	310,144
State Grants	153,279
Private/Partnership Grants	29,537
Other Discretionary Income	233,405
Total School Dist Revenue	\$4,246,863
	\$6,899



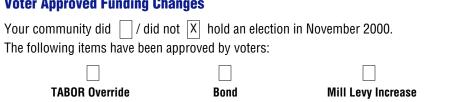
District Use of Funds	2001
Teachers	\$1,838,422
Administration	323,447
Building & Facilities Maintenance	525,722
Operational Expenses	857,273
Textbooks/Materials	221,592
Total	\$3,766,456



# **District Debt and Capital Construction & Equipment**

Total Outstanding Bonded Debt	\$0
Average Annual Percentage Interest Rate on Debt	
Amount Raised from Most Recent Bond	\$0
Amount Spent on New Buildings During Last 2 Years	\$51,246

# **Voter Approved Funding Changes**



Crowley County Ward Middle School 1001 Main . Ordway, CO 81063 . 719-267-9880

0770 / 2054

For more information and further details about this report, visit www.state.co.us/schools Colorado Department of Education . 201 East Colfax Ave. Denver, CO 80203 10/31/2002

District Source of Funds 2001

# **How Crowley County Ward Middle School Compares To Nearby Middle Schools**

**CROWLEY COUNTY WARD** 

**MIDDLE SCHOOL** 

**CROWLEY COUNTY RE-1-J** 

**School Accountability Report** 

**2001-2002 School Year** 

**School Performance Summary** 

Average

**Improvement** 

**Overall Academic Performance** 

Rating calculated pursuant to section 22-7-604 (6)

**Academic Improvement:** 

3 Located in Cheraw 31 School District.

4 Located in Fowler R-4j School District.

5 Located in Swink 33 School District.

School	Academic Performance
Manzanola Junior-Senior High School(	(1) Low
Jefferson Middle School(2)	Low
Cheraw Middle School(3)	Average
Fowler Junior High School(4)	High
Swink Junior-Senior High School(5)	High
La Junta Middle School(6)	Low
Las Animas Middle School(7)	Low
Edison Junior-Senior High School(8)	Average
Karval Junior-Senior High School(9)	Excellent
Vineland Middle School(10)	Average
1 Located in Manzanola 3j School District.	6 Located in East Otero R-1 School District.
Located in Rocky Ford R-2 School District. 7 Located in Las Animas RE-1 School District.	

8 Located in Edison 54 Jt School District.

9 Located in Karval RE-23 School District.

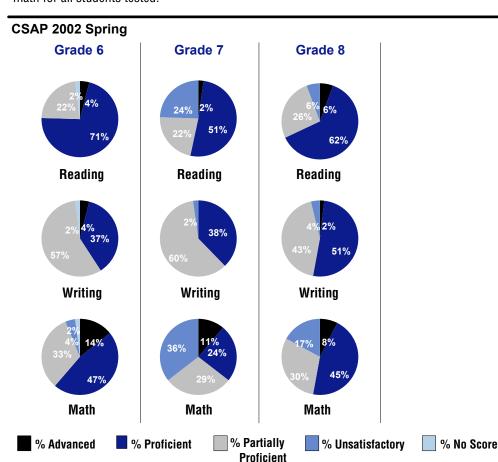
10 Located in Pueblo County Rural 70 School District

For more information on additional schools, visit www.state.co.us/schools

N/R - Data not reported to State

# STUDENT PERFORMANCE


Colorado students are assessed once a year in order to measure their performance on state academic content standards, using the Colorado Student Assessment Program (CSAP). The chart below shows the results for grades 6 - 8 in the subject areas for reading, writing and math for all students tested.



Note: Percentages may not add to 100 due to rounding

# **Percent of Students Scoring Proficient and Advanced**

	Your School	District	State	
Grade 6-8 Reading	66%	66%	63%	
Grade 6-8 Writing	44%	44%	50%	
Grade 6-8 Math	50%	50%	43%	



Each school in the State received a rating of "Excellent", "High", "Average", "Low", or "Unsatisfactory" for student academic performance in school year 2001-2002 using the CSAP results printed above. Every student in this school who took these tests was included in the calculation used to assign a rating, except for students who do not speak English, whose special needs require that they spend less than 45% of their time in a regular classroom, or who enrolled in the public school after February 1 of this school year. Your school's rating was determined by the percentage of students performing in each of the Advanced, Proficient, Partially Proficient, and Unsatisfactory levels. These percentages were weighted and combined across grade levels and academic areas. These weights reward performance at the Advanced and Proficient levels over performance at the Partially Proficient and Unsatisfactory levels. The ratings were assigned after calculating the weighted total for each academic area and grade level for each school and comparing this school to all other middle schools for the 2001-2002 school year.

**Overall Academic Performance for the** 2001-2002 school year .....

Average

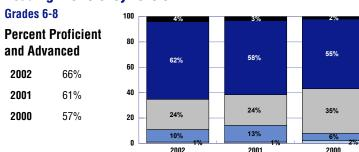
# SCHOOL HISTORY

	2001-2002	2000-2001	
Overall Academic Performance	Average	Average	
School Improvement	Improvement		



Each school receives a school improvement rating of Significant Improvement, Improvement, Stable, Decline, or Significant Decline. This rating in based upon the change in student academic performance from the previous year. Each school can improve its rating next year by improving student performance on the 2002-2003 CSAP.

### **Reading Proficiency Levels**



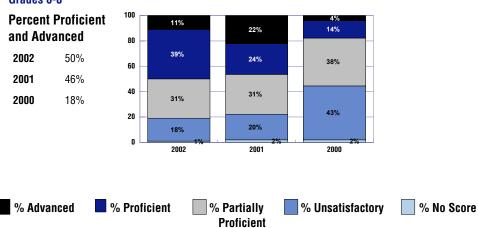
# **Writing Proficiency Levels**

#### Grades 6-8

Percent and Adv	Proficient anced	100 80	2% 42%	41	2%	4% 39%	_
2002	44%	60				3370	
2001	43%		_				
2000	43%	40	53%	49	9%	49%	
		20			•%	4%	
		0 🗀	2% 1% 2002	20	6% D01	2000	-

# **Math Proficiency Levels**

# Grades 6-8



Note: Percentages may not add to 100 due to rounding

# ABOUT OUR STAFF

#### **School Employment**

Each year, your district reports to the Colorado Department of Education on the number of adults who work in your school, as well as the type of work they do. Last year, your school employed:

	Your School Full Time Part Time		Dis Full Time	trict Part Time
	141			
Teachers	- 11	3	43	U
Paraprofessionals	3	1	15	0
Administrators	1	0	4	0
Other Professionals*	0	0	4	0
School Support	2	0	15	10
Total Staff	21			89

<sup>\*</sup> School counselors and librarians are included in the Other Professionals category. Your school employed 0/0 FT/PT counselor(s) and 0/0 FT/PT librarian(s) last year.

### **Students per Teacher Ratio**

	Student Enrollment	Students per Teacher
Grade 6	50	12.5
Grade 7	45	12.0
Grade 8	52	13.9

# **Professional Experience of Teachers**

	Your School	District
Average years of teaching experience	9	12
Percent of teachers teaching the subject in which they received their degree(s)	78%	91%
Teachers' average days absent	3.0%	3.8%
Number of teachers who left school/district last year	3	8
Teachers with tenure	6	26
Teachers without tenure	8	17
Number of professional development days	2	2

# **Salaries**

	Your School	District	State
Average Teacher Salary	\$28,701	\$30,286	\$40,659
Average Administrator Salary	\$44,000	\$50,741	\$69,605

Principal: John Mccleary

0 (New Hire 2001/2002) Number of years as Principal at this school: Number of years as Principal at any school:

## **Crowley County Ward Middle School**

1001 Main . Ordway, CO 81063 . 719-267-9880

For more information and further details about this report, visit www.state.co.us/schools Colorado Department of Education . 201 East Colfax Ave. Denver, CO 80203